



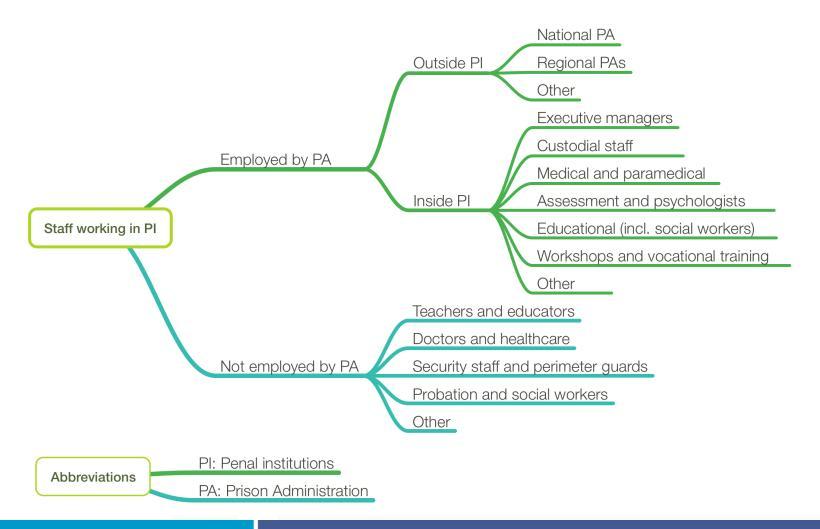
22nd Council of Europe Conference of Directors of Prison and Probation Services Lillestrøm, Norway, 21 June 2017

Prison Staff in Europe according to the Council of Europe Annual Penal Statistics (SPACE)

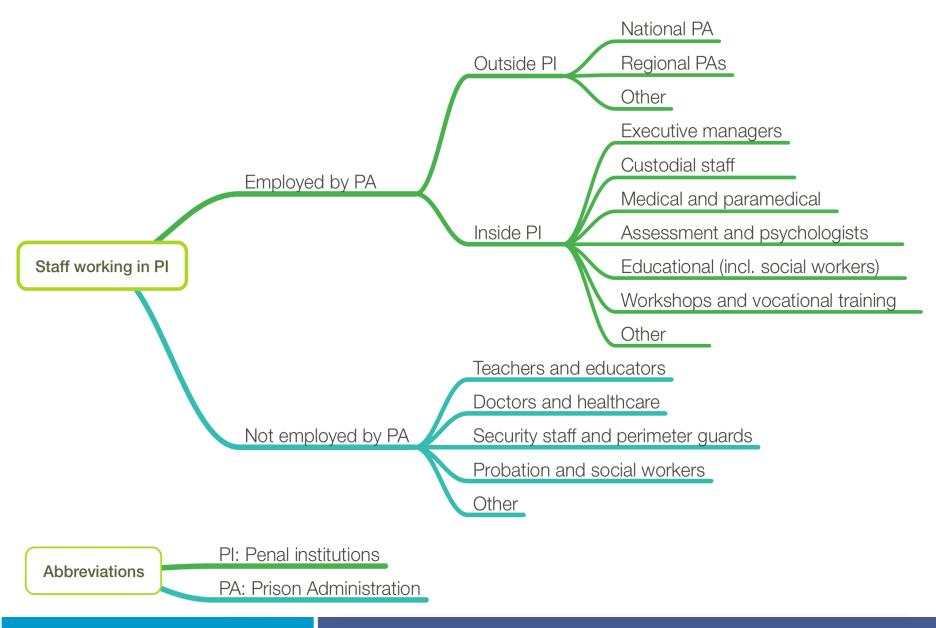
Marcelo F. Aebi

Professor of Criminology at the University of Lausanne, Switzerland

2015 SPACE Questionnaire

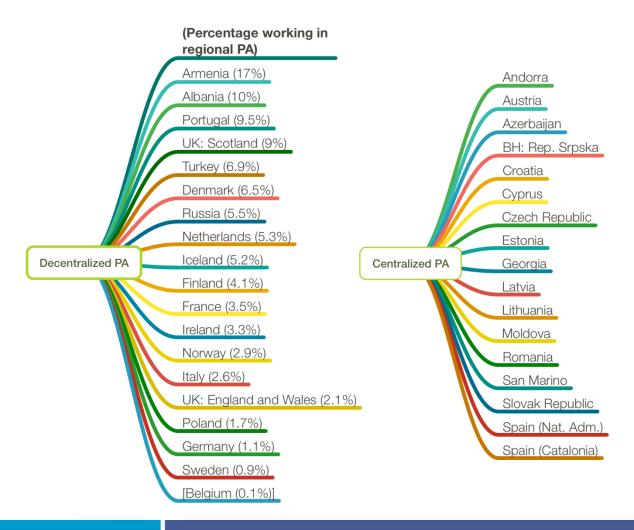




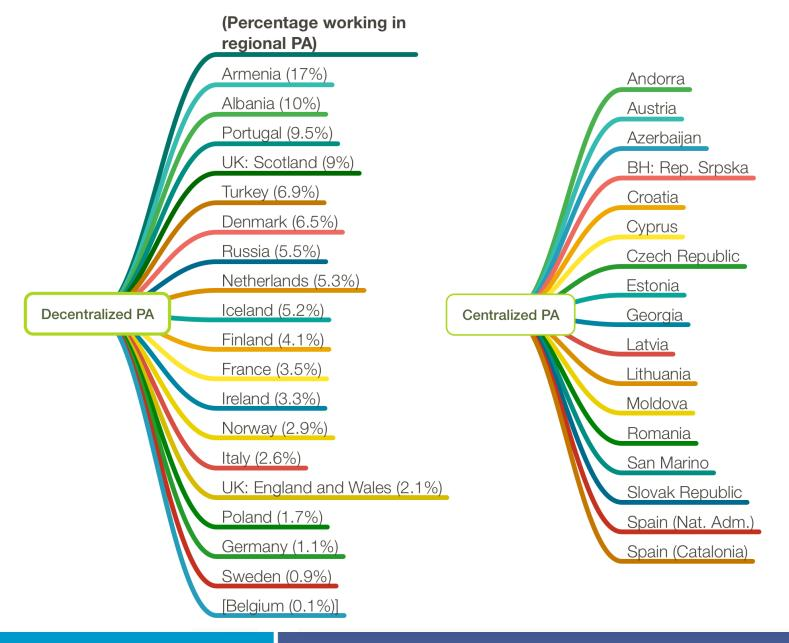




Staff working <u>outside</u> prisons: « Decentralized vs Centralized » Prison Administrations

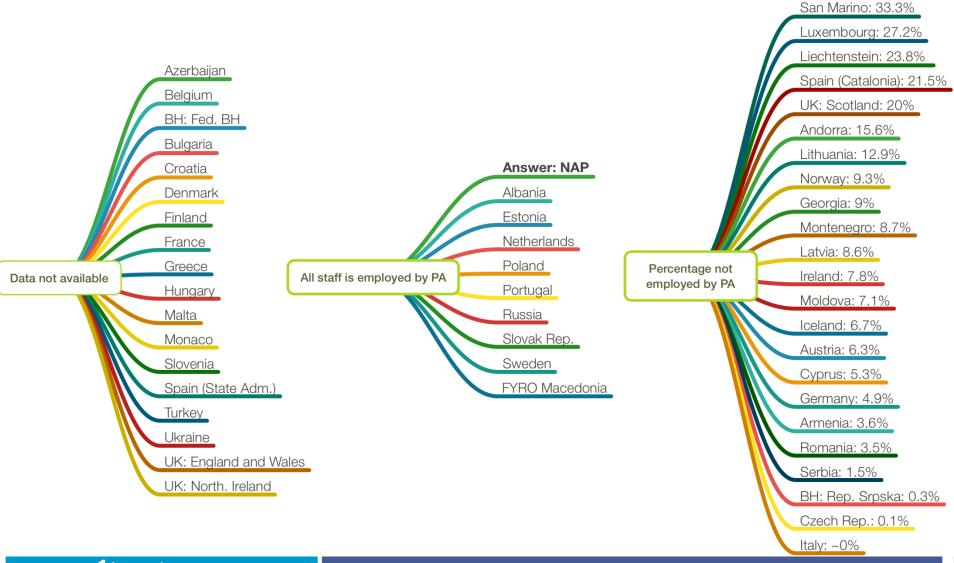




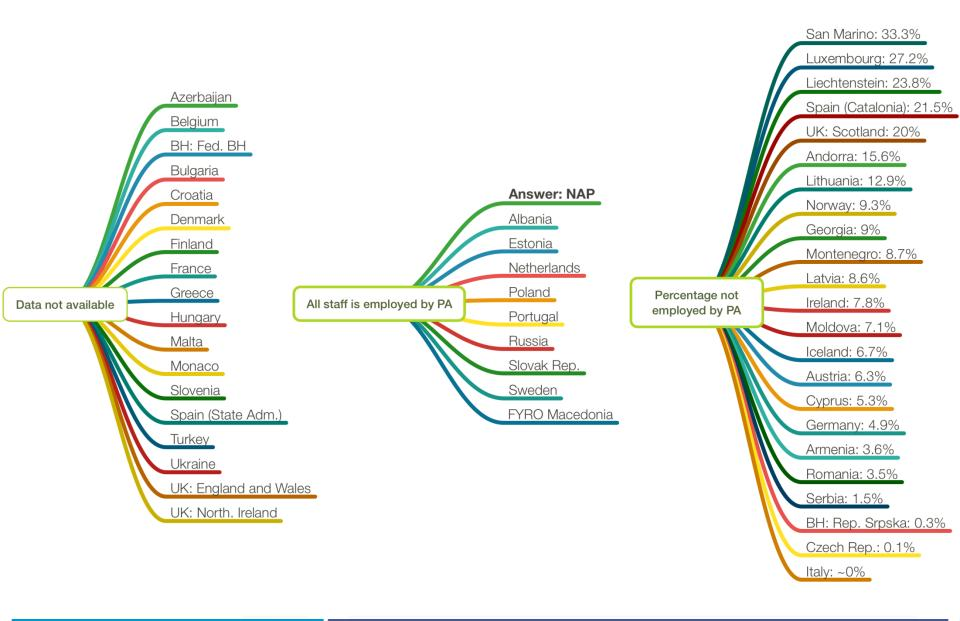




Percentage of <u>all</u> staff not employed by the Prison Administration

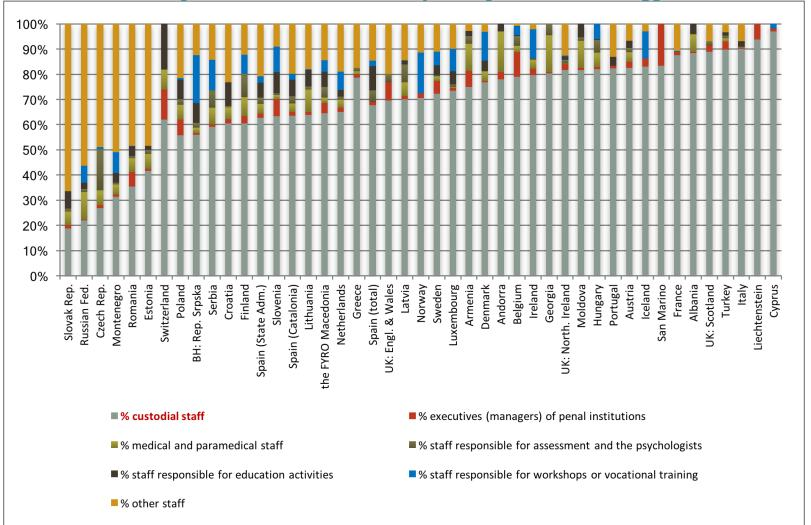








Staff working inside penal institutions on 1 September 2015, in percentages





Notes to Table 15: Staff working <u>inside</u> Penal Institutions on the basis of Full-time equivalents (FTE) on 1st September 2015

					Of which:						
Total numb er of staff	Staff at the national prison administra tion (Head Office)	Staff in regional prison administra tion offices	Other staff employe d by the prison adm., but who work OUTSID E penal instituti ons	Total number of staff working INSIDE penal instituti ons	Executiv es (manage rs) of penal instituti ons	Custod ial staff	Medical and paramed ical staff	Staff responsib le for assessme nt and the psycholog ists	Staff responsi ble for educatio n activitie s (includi ng social workers , teachers / educato rs, etc.)	Staff responsi ble for worksho ps or vocation al training	Other staff working INSIDE penal instituti ons
(A)	(B)	(c)	(D)	(E)	(F)	(G)	(н)	(1)	(I)	(к)	(r)



ARMENIA

✓ Initially the total number of staff was 2 227 because it included the number of executives (managers) of penal institutions (point (F)) (97). The number of executives was then subtracted to avoid double counting.

AZERBAIJAN

✓ According to the legislation, data on the penitentiary institution staff are classified as secret information.

CROATIA

- ✓ **Point (F)**: only includes managers and assistant managers, while others heads of departments are presented in other points. There are in total 97 heads of department.
- ✓ **Points (I)** and **(J)**: Some of the staff responsible for educational activities (point J) is also responsible for the assessment (point I) and some of them are also psychologists. Therefore, the categories were merged, which is why data is with a different color background.

CYPRUS

✓ All figures concern only the Prison institution without police stations.

CZECH REPUBLIC

- ✓ **Point (A)**: The total number of staff *includes* 25 female uniformed staff on maternity leave and 17 staff members on long-term sickness leave. Total number of staff *does not include* 98 members of uniformed staff as reserve (not permanently at work), 98 civilians on maternity/family leaves, and 7 other staff members not permanently at work for different reasons.
- ✓ **Point (D)**: Prison Service Academy, judicial guards at courts, escort staff members, support staff
- ✓ **Points (I)** and **(J)**: The same people are responsible for education and assessment. This category of staff includes teachers, educators, therapists, psychologists, social workers.
- ✓ **Point (L)**: Heads of departments in prisons, shift commanders, security officers at gates/perimeter etc., drivers, prevention and complaint officers, chaplains and K9 unit members.



FINLAND

- ✓ The figures are the FTE equivalents calculated for the staff employed by the Criminal Sanctions Agency in 2015.
- ✓ **Point (D)**: Includes Training Institute for Prison and Probation Services and Enforcement Unit.
- ✓ **Points (I)** and **(I)**: The same people are responsible for education and assessment.

GEORGIA

✓ **Point (J):** Includes data about staff empoyed by the Ministry of education and science or by the contracted organisations. Therefore, the data isn't available.

GREECE

Warning: The data validation procedure could not be achieved. For this reason the non-validated figures are presented between square brackets [].

ITALY

- ✓ **Point (A)**: 37 969 employees are members of the Corps of Penitentiary Police.
- ✓ **Point (B)**: 953 employees are members of the Corps of Penitentiary Police.
- ✓ **Point (C)**: 717 employees are members of the Corps of Penitentiary Police.
- ✓ **Point (D)**: 980 employees are members of the Corps of Penitentiary Police.
- ✓ **Point (E)**: 35 319 employees are members of the Corps of Penitentiary Police.
- ✓ **Point (H)**: Figures includes nurses employed in Sicily, where the healthcare staff did not shift under the competence of the Ministry of Health yet (in terms of Decree of the President of the Council of Ministers of 1st April 2008).

LITHUANIA

✓ Figures are on 1st July 2015, instead of 1st September 2015.



NORWAY

- ✓ **Point (C)**: National document base, handlers drug dogs and transport service.
- ✓ **Points (H), (I) and (J)**: Not employed by the penal institutions.
- ✓ **Point (L)**: Administrative staff.

POLAND

Data refers to 30th September 2015 instead of 1st September 2015

PORTUGAL

Data are the FTE equivalents calculated for the staff employed by the Penitentiary Administration on 31st December 2015.

- **Point (A)**: Total number of staff includes personnel assigned to the Prison Administration as well as those working in the Probation and Insertion Service (see notes to Table 5 of SPACE II 2015).
- **Point (F)**: Only includes head directors of penal institutions.
- **Point (G)**: Includes 165 probation staff (that also included in point (B)).
- **Points (H)** and (I): Medical and paramedical staff, and staff responsible for assessment and psychologists are not employed by the penal administration. They are employed by private institutions, with which the penal administration have contracts.



SPAIN (TOTAL)

Errata to previous SPACE I reports: Spain does not have regional prison administrations, although due to a misunderstanding, staff working in prison offices was mistakenly included under point (C).

UK: ENGLANG & WALES

Data refers to 30th September 2015 instead of 1st September 2015.

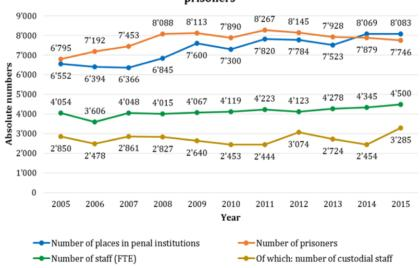
- ✓ All data is available at https://www.gov.uk/government/statistics/national-offender-management-service-workforce-statistics-march-2016.
- ✓ **Point (A)**: Sum of NOMS HQ, Area Services, Prison Service Establishment and National Probation Service staff.
- ✓ **Point (B)**: NOMS Head Quarter staff.
- ✓ Point (C): Area Services staff.
- ✓ Point (D): National Probation Service staff.
- ✓ Point (E): Prison Service Establishment staff.
- ✓ Point (F): Sum of Bands 9-11 / Senior Managers, Bands 6-8 / Managers and Band 5 / Custodial Managers.
- ✓ Point (G): Sum of Band 4 / Supervising Officer, Band 3-4 / Prison Officer (incl specialists) and Band 2 / Operational Support.
- ✓ Point (H): Sum of Healthcare staff Nursing Grades and Healthcare and other healthcare.
- ✓ Point (I): Psychology staff.



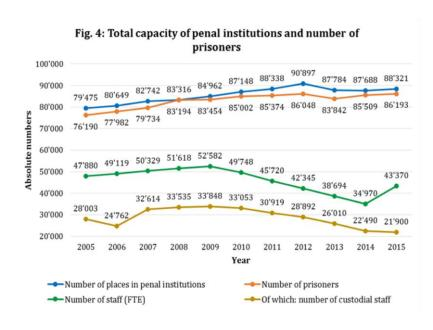
Trends 2005-2015

Scotland (Design capacity)

Fig. 4: Total capacity of penal institutions and number of prisoners



England and Wales (Operational capacity)





Thank you for your attention

Marcelo.Aebi@unil.c h



